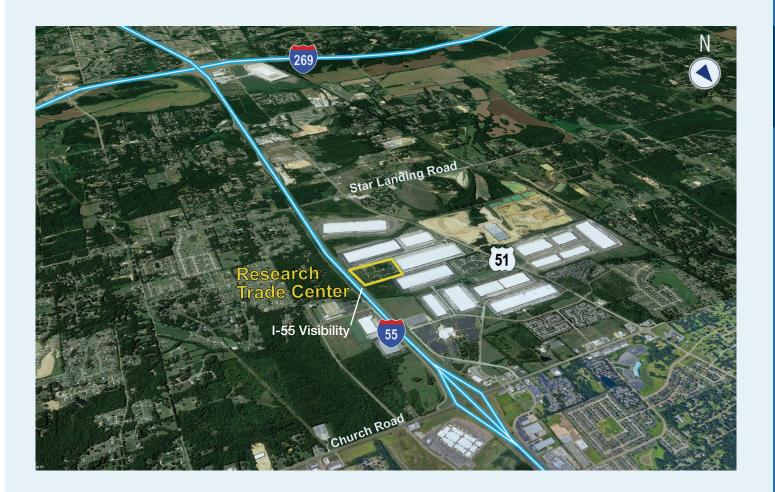


520,800 SF

Research Drive & Pepper Chase Drive (Future), Southaven, MS 38672





Research Trade Center is a brand new Class A distribution center in Southaven, MS. The building will be located adjacent to I-55 and only 12 miles from Memphis International Airport. This is an ideal site for local, regional, national and global distribution. We are pursuing LEED® Certification for Research Trade Center.



ABOUT IDI LOGISTICS

IDI Logistics is a leading developer and manager of logistics real estate in the U.S. Our fully-integrated logistics platform has a long track record of speculative development, build-to-suits and value-add acquisitions.

We are dedicated to serving our customers with exceptional quality and service.



520,800 available square feet

LOT SIZE: 30.68 acres

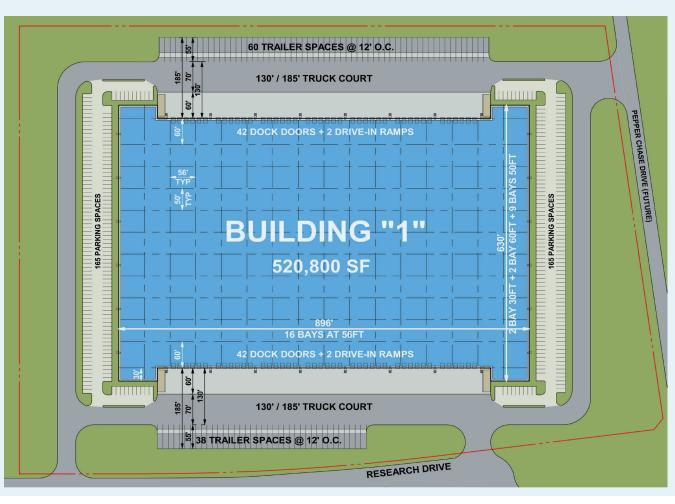
OFFICE AREA: Build-to-Suit

CLEAR HEIGHT: 40'



Class A Distribution, Warehouse and Manufacturing Space

DOCK DOORS:	84
DRIVE-IN DOORS:	4
TRUCK COURTS:	130' / 185'
AUTO PARKING:	330 spaces
TRAILER PARKING:	98 stalls
WALL CONSTRUCTION:	Concrete tilt-wall
COLUMN SPACING:	56' x 50'
LOADING BAY SIZE:	56' x 60'
CONFIGURATION:	Cross-dock
FLOOR SLAB:	Ductilcrete™ System
FIRE SPRINKLER:	ESFR



DRIVING DISTANCES



METRO AREAS

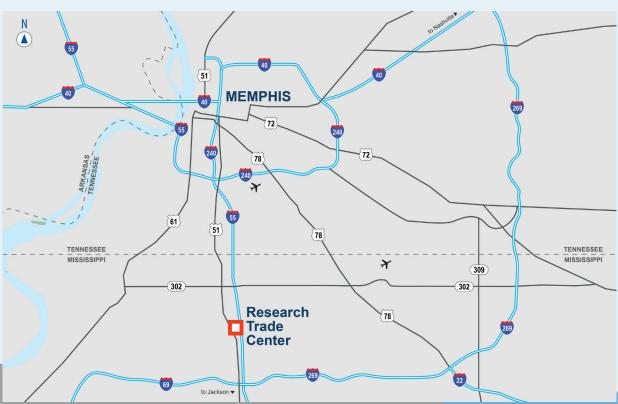
Memphis	20 miles
Little Rock	157 miles
Huntsville	212 miles
Jackson, MS	192 miles
Nashville	225 miles

MAJOR ROADS

I-55	2	miles
I-22/Route 78	3.5	miles
I-69/I-269	4.5	miles
I-240	13	miles
I-22	20	miles

POINTS OF INTEREST

Memphis Int'l Airport12	miles
FedEx World Hub17	miles
Union Pacific Intermodal34	miles



For more information, or to set up a tour, please contact:



Russ Westlake +1.901.261.2613 russ.westlake@am.jll.com Jack Wohrman +1.901.261.2611 jack.wohrman@am.jll.com Jon Harmon +1.901.680.7104 jon.harmon@idilogistics.com

